ULTRA LOW CAPACITANCE TVS ARRAY



DESCRIPTION

The EBLC05C is an ultra low capacitance transient voltage suppressor array, designed to protect applications such as portable electronics and SMART phones. This device is available in a bidirectional configuration and is rated at 250 Watts for an $8/20\mu s$ waveshape.

The EBLC05C meets IEC 61000-4-2 (ESD) and IEC 61000-4-4 (EFT) requirements. At higher operating frequencies or faster edge rates, insertion loss and signal integrity are a major concern. This device offers a ultra low capacitance and low leakage current in a miniature SOD-323 package.

FEATURES

- Compatible with IEC 61000-4-2 (ESD): Air 15kV, Contact 8kV
 Exceeds Level 4: Handles 10kV Contact & 25kV Air Discharge
- Compatible with IEC 61000-4-4 (EFT): 40A 5/50ns
- Compatible with IEC 61000-4-5 (Surge): 24A, 8/20μs Level 2(Line-Gnd) & Level 3(Line-Line)
- 250 Watts Peak Pulse Power per Line (tp = 8/20μs)
- · Replacement for MLV (0805)
- Bidirectional Configuration
- Protects One Power or I/O Port
- Low Clamping Voltage
- Ultra Low Capacitance: 3pF (Typical)
- RoHS Compliant
- REACH Compliant

MECHANICAL CHARACTERISTICS

- Molded JEDEC SOD-323 Package
- Approximate Weight: 5 milligrams
- Lead-Free Pure-Tin Plating (Annealed)
- Solder Reflow Temperature:

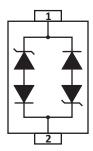
Pure-Tin - Sn, 100: 260-270°C

- 8mm Tape and Reel Per EIA Standard 481
- Flammability Rating UL 94V-0

APPLICATIONS

- Ethernet 10/100/1000 Base T
- SMART Phones
- Handheld Wireless Systems
- USB Interface

PIN CONFIGURATION

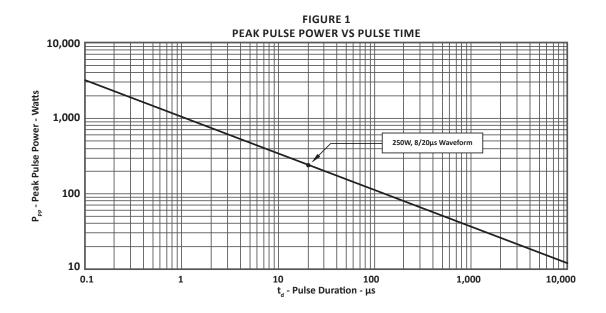


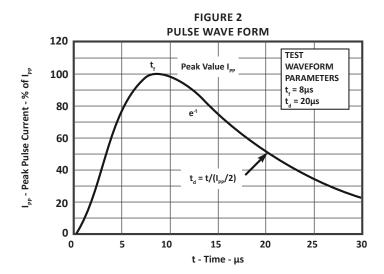
TYPICAL DEVICE CHARACTERISTICS

MAXIMUM RATINGS @ 25°C Unless Otherwise Specified								
PARAMETER SYMBOL VALUE UNITS								
Peak Pulse Power (tp = 8/20μs) - See Figure 1	P _{pp}	250	Watts					
Operating Temperature	T _A	-55 to 150	°C					
Storage Temperature	T _{stg}	-55 to 150	°C					

ELECTRICAL CHARACTERISTICS PER LINE @ 25°C Unless Otherwise Specified								
PART NUMBER								
		V _{wM} VOLTS	@ 1mA V _(BR) VOLTS	@ IP = 1A V _c VOLTS	@ 8/20μs V _c @ Ι _{թթ}	@V _{wм} Ι _D μΑ	@0V, 1MHz C pF	
EBLC05C	5C	5.0	6.0	9.8	18.3V @ 17.0A	5	3	

TYPICAL DEVICE CHARACTERISTICS





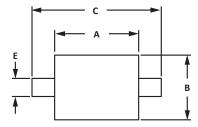


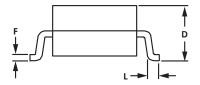
SOD-323 PACKAGE INFORMATION

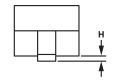
OUTLINE DIMENSIONS								
DIM	MILLIN	1ETERS	INCHES					
	MIN	MAX	MIN	MAX				
А	1.60	1.90	0.063	0.075				
В	1.15	1.45	0.045	0.057				
С	2.39	2.70	0.094	0.106				
D	0.80	1.10	0.031	0.043				
E	0.25	0.40	0.010	0.016				
F	0.10	0.20	0.004	0.008				
Н	-	0.10	-	0.004				
L	0.20	-	0.008	-				

NOTES

- 1. Controlling dimension: millimeters.
- 2. Dimensioning and tolerances per ANSI Y14.5M, 1985.
- 3. Dimensions are exclusive of mold flash and metal burrs.



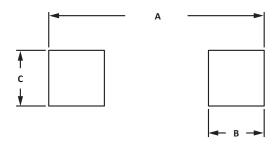




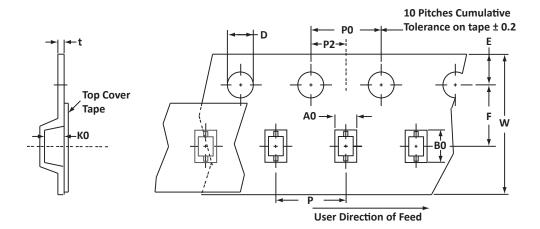
PAD LAYOUT DIMENSIONS								
DINA	MILLIM	IETERS	INCHES					
DIM	MIN	MAX	MIN MAX					
Α	2.87	3.12	0.113	0.123				
В	0.66	0.91	0.026	0.036				
С	0.66	0.91	0.026	0.036				

NOTES

1. Controlling dimension: millimeters.



TAPE AND REEL



SPECIFICATIONS												
REEL DIA.	TAPE WIDTH	A0	В0	КО	D	E	F	w	P0	P2	Р	tmax
178mm (7")	8mm	1.55 ± 0.10	2.90 ± 0.10	1.35 ± 0.10	1.50 ± 0.10	1.75 ± 0.10	3.50 ± 0.05	8.00 ± 0.30	4.00 ± 0.10	2.00 ± 0.05	4.00 ± 0.10	0.25

NOTES

- 1. Dimensions are in millimeters.
- Surface mount product is taped and reeled in accordance with EIA-481.
 Suffix T7 = 7" Reel 3,000 pieces per 8mm tape.
- 4. Marking on Part marking code (see page 2).

Package outline, pad layout and tape specifications per document number 06010.R4 9/10.

ORDERING INFORMATION								
BASE PART NUMBER LEADFREE SUFFIX TAPE SUFFIX QTY/REEL REEL SIZE TUBE QTY								
EBLC05C	n/a	-T7	3,000	7"	n/a			
This device is only available in a Lead-Free configuration.								

 $\underline{www.protekdevices.com}$ 05334.R2 9/12 Page 5



COMPANY INFORMATION

COMPANY PROFILE

In business more than 20 years, ProTek Devices™ is a privately-held company located in Tempe, Arizona, that offers a product line of transient voltage suppressors (TVS); avalanche breakdown diodes; steering diode TVS arrays and other surge suppressor component products. These TVS devices protect electronic systems from the effects of lightning, electrostatic discharge (ESD), nuclear electromagnetic pulses (NEMP), inductive switching and EMI / RFI. ProTek Devices also offers high performance interface and linear products that include analog switches; multiplexers; LED drivers; audio control ICs; RF and related high frequency products. The analog devices work in a host of consumer; industrial; automotive and other applications.

CONTACT US

Corporate Headquarters

2929 South Fair Lane Tempe, Arizona 85282 USA

By Telephone

General: 602-431-8101

Sales: & Marketing: 602-414-5109 Customer Service: 602-414-5114

Product Technical Support: 602-414-5107

By Fax

General: 602-431-2288

By E-mail:

Sales: sales@protekdevices.com

Customer Service: service@protekdevices.com
Technical Support: support@protekdevices.com

ProTek Devices (Asia Pacific) Pte. Ltd.

8 Ubi Road 2, #06-19 Zervex

Singapore - 408538 Tel: +65-67488312 Fax: +65-67488313

Web

www.protekdevices.com

COPYRIGHT © ProTek Devices 2010 - This literature is subject to all applicable copyright laws and is not for resale in any manner.

SPECIFICATIONS: ProTek reserves the right to change the electrical and or mechanical characteristics described herein without notice

DESIGN CHANGES: ProTek reserves the right to discontinue product lines without notice and that the final judgement concerning selection and specifications is the buyer's and that in furnishing engineering and technical assistance. ProTek assumes no responsibility with respect to the selection or specifications of such products. ProTek makes no warranty, representation or guarantee regarding the suitability of its products for any particular purpose, nor does ProTek assume any liability arising out of the application or use of any product or circuit and specifically disclaims any and all liability without limitation special, consequential or incidental damages.

LIFE SUPPORT POLICY: ProTek Devices products are not authorized for use in life support systems without written consent from the factory.